Data-Driven Security Decisions

Evolv Insights[™]

Imagine knowing how many visitors enter your venue, where and when they enter most, and how many of them alarm your security systems with what types of objects. These metrics — and others — power more proactive, data-driven security and operations decisions for customers of Evolv Express®.

Introducing Evolv Insights

As the companion application to the Evolv Express weapons detection system, Evolv Insights™ offers powerful analytics through the secure My Evolv Portal, accessible in a standard web browser or mobile interface. With Evolv Insights, security and venue operations teams can review, analyze, and interrogate metrics generated by Evolv Express to make better, data-driven decisions related to security, staffing, resource use, visitor flow, and more.

Evolv Insights provides summary dashboards and drill-down analytics for visitor arrival curves, alarm rates, and alert types across every Express system throughout your venue or facilities, viewable over time down to five-minute increments.

Improve Your Security Posture with the Power of Analytics

Security teams need to strike the best balance of guest experience and physical security, ensuring smooth-flowing entryways without compromising visitor safety. With visibility into visitor flow rates and alarm rates at every entrance, teams can redeploy staff where they're needed, balancing personnel resources and redirecting foot traffic to reduce overcrowding.

And with better information about what types of items are alarming across the venue, security teams can improve training and operational efficiency. Knowing what the system—and the security staff—will find most

evolv **Powered by the Evolv** Cortex AI™ Software **Platform**

often will help to optimize your security posture, driving better decisions about system sensitivity and other concept of operations (ConOps) protocols.

With Evolv Insights, you can compare visitor flow rates, alarm rates, and threat types across events, understanding past trends to improve the way teams prepare for and staff future events of a similar type. Extend the value of security analytics for better decision-making to other critical venue operations teams like retail, concessions, guest services, and ticketing.



Insights Benefits



Optimize ConOps decisions with business intelligence



Balance resource planning



Avoid overstaffing and understaffing



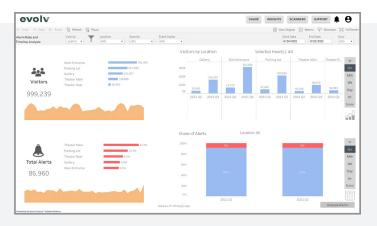
Improve planning for future events

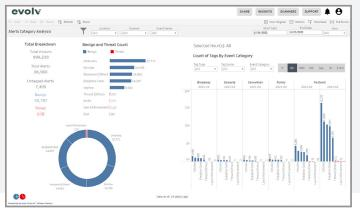


Streamline training and operational efficiencies



Enhance guest experience across the venue





Quickly Review Aggregated and Individual Performance Across Evolv Express Systems

Track high-level, summary KPIs across your venue with an overall "snapshot" view. See a high-level summary of total visitors, average daily, hourly, and monthly metrics, and visitor arrival curves and alarm rates by systems, dates, and times.

Drill-down into specific systems to interrogate your data. Identify outliers and make more informed decisions to improve security, efficiency, and guest experience, with metrics on alarm rates, visitor counts, arrival curves, and more.

Customize, save, and share views with security and operations management. Output reports to CSV, PDF, and PPT formats, accelerating the traditional, manual process of compiling venue reports for review.

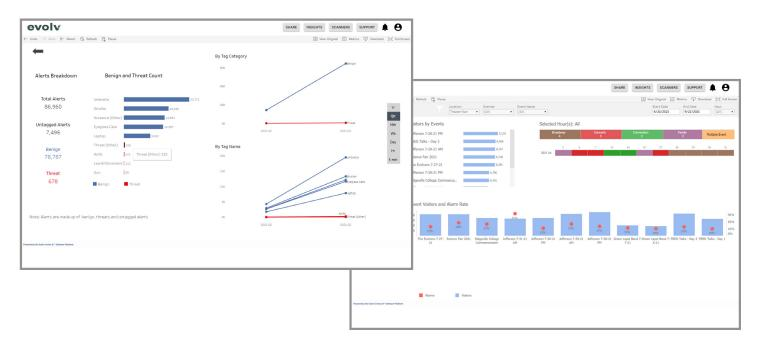
Optimize ConOps for the Alert Types Unique to Your Venue or Facility

Prepare and train security teams for threat items found most often across the venue. When alert item categories (threat or benign) are selected on the Evolv Express tablet at the time of issue resolution, security teams can learn which types of items appear most often and how they differ by entrance, event type, times, dates, and more.

Refine Evolv Express sensitivity settings to optimize security posture. Perform "What if" analysis on historical scan data to see alarm rates on alternate settings, driving better decisions around ConOps and staffing configurations.







Easily Compare Different Events and Event Categories for Deeper Venue Insights

Not all events are created equal. Segment event types by the categories unique to your venue. Define events in the MyEvolv Portal to quickly filter dashboards to the exact date/time of your event. Then, analyze your visitor flow rates, alarm rates, and alert types for individual events.

See how alarm rates and types of items differ across events and event categories. Create event categories specific to your venue. Then, compare visitor and alarm rate KPIs across event categories to identify anomalies, refine ConOps, and improve venue staffing across concessions, retail, guest services, and more.

Receive a summary report with event KPIs immediately, straight to your inbox. Each event kicks off an automatic event summary report that is sent by email to identified contacts after your event ends. Accelerate the reporting process and easily share with colleagues to target areas for further investigation and deeper analysis.

About Evolv Technology

Founded in 2013, Evolv Technology is the leader in human secrity solving the security screening problems of today with the most innovative technology and thinking. Evolv makes it possible for venues of all kinds to keep visitors and employees safe from concealed weapons, pandemic health threats and intruders. The company's Evolv Express has earned industry accolades that include the 2021 Artificial Intelligence Product Excellence Award, 2020 Edison Awards™, 2020 Campus Safety BEST Award and two Secure Campus 2020 Awards.

Seeing is believing. Watch our latest video or join one of our Experience Evolv Events. Learn more at evolvtechnology.com.

